

ORILINK

GRON

WE PROVIDE SOLUTIONS

OriLink®

POWERFUL FLUID MANAGEMENT SYSTEM FOR INCREASED PROFITABILITY IN WORKSHOPS AND INDUSTRIES

Alentec & Orion AB Grustagsvägen 4, SE-13840, Älta, SWEDEN · info@alentec.se · www.alentec.com

ntoing Astr

OriLink® FLUID MONITORING SYSTEM – WHY?

FIVE QUICK FACTS

- 1. Income loss due to incorrect stock control of fluids is often neglected
- 2. All workshops have unaccounted fluid loss
- 3. Average fluid loss is about 10%
- 4. When the fluid loss is discovered it has already affected income
- 5. Better control of fluids leads to higher profit

WHY DO YOU NEED A FLUID MONITORING SYSTEM?

Why are not oil and expensive fluids handled as other spare parts?

Can YOU be sure that your current system correctly invoices every litre of oil?

Example: a workshop consumes 300 litres of oil per month. Based on a sales price of \in 25/litre the yearly turnover is \in 90000.

The maximal profit will only occur IF all oil is accounted and invoiced for.

This example highlights that every litre of oil that is not invoiced is a loss of \in 25.

CALCULATION EXAMPLE

Calculation example based on 3600 litres oil/year				
Estimated oil loss	Oil loss	Lost income/year		
5%	180 L	€ 4 500		
10%	360 L	€9000		
15%	540 L	€ 13 500		

WHAT DO YOU GAIN WITH A FLUID MONITORING SYSTEM?

Quality assurance	Vehicle is filled with correct fluid as specified for maximum performance			
Security	Unauthorized dispense eliminated. Only active authorized work order and PIN are valid for dispense (DMS/ERP integration needed)			
Increased efficiency	Dispensed volume is automatically registered on the Work order (DMS/ERP integration needed)			
Increased profit	Get paid for the correct volume dispensed			
Environmental benefit	Reduces overconsumption as vehicle is filled with manufacturer's specified fluid and volume			
Optimized profit	Top-ups are registered and invoiced			
Environmental security	Reduces risk for spillage and leakage as system is not pressurized when it is not in-use			
Correct stock value	Complete control of stock in tanks and drums (tank sensor required)			
Short payback-time	Short time to reach profit of total investment			

101187

Alentec & Orion AB Grustagsvägen 4, SE-13840, Älta, SWEDEN · info@alentec.se · www.alentec.com

OriLink® FLUID MONITORING SYSTEM – FUNCTIONS

ADMINISTRATION BENEFITS

DMS/ERP Integration

Before dispense of fluid can start, the work order must be validated in the system. After dispensing fluid, the transaction data is automatically sent and added to the invoice. Today we have developed integrations to about 140 different DMS/ERP systems worldwide. This means that we already have many DMS-connections that we can deliver for immediate implementation and operation.

Control of fillings

All fluids are registered and saved safely in a database.

Control of stock levels

Automatic level sensors measures and updates tank volumes. If automatic sensors are not used, tank levels are calculated by subtracting the volumes dispensed in the system.


Email message of stock levels

Automatic email report of tank levels. Reported periodically or when a set level is reached in a tank. Email can be sent to several accounts, so that stock managers and oil suppliers can be informed.

Management and report data

Many reports are available, for example:

- Who has used the system, showing filled volume and when
- Consumption of fluids during a selected period
- Historical stock levels





ADVANCED TECHNOLOGY

Modules with intercommunication

System modules communicate with each other in a stable internal loop, no risk for external disturbances.

PC control

Input data of all parameters, like users, tanks, work orders, user groups etc in a central database.

Support for external card readers and RFID

Easy to input data with external readers. Reduces errors and increases security. Common applications include:

- Bar code reading of work order
- Magnetic card reading of user identification
- RFID tag reading of user identification

Control all types of fluids

We supply a broad range of pumps and measuring devices in different materials, such as aluminium, stainless steel and PVC (for different pressure classes). Within our product range we can thereby handle many fluids, for example:

- Oils of different thickness/viscosities
- Chemicals like windscreen fluids,
- coolants/antifreeze and AdBlue®
- Greases

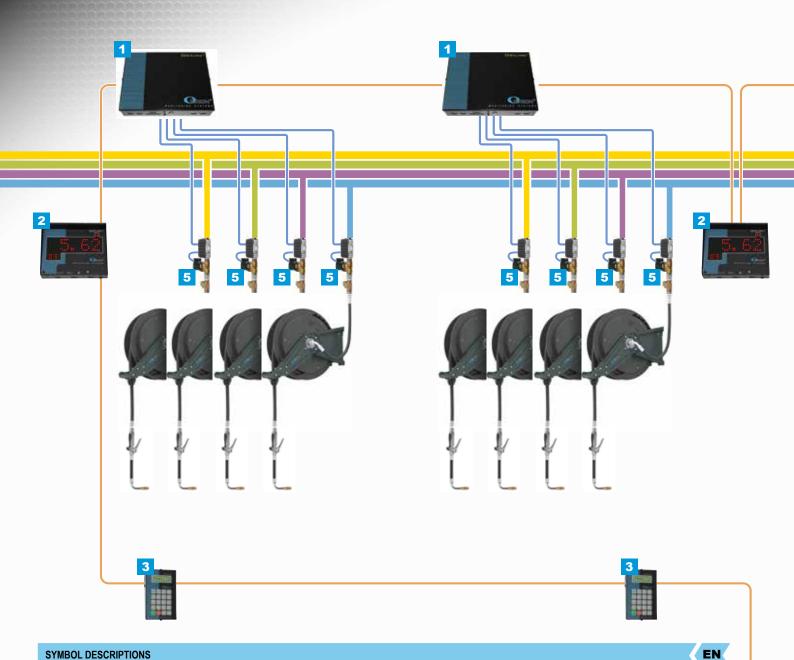
Supports PLC-functions for the industry

Possible to build and support powerful functions for dosing of fluids. Possible to control start and stop sequence by adding external buttons. Options of different output signals to show status, like OK and Error on lamps, or directly in an external system.



Alentec & Orion AB Grustagsvägen 4, SE-13840, Älta, SWEDEN · info@alentec.se · www.alentec.com

SCHEMATIC SYSTEM VIEW – OriLink® FLUID MONITORING SYSTEM

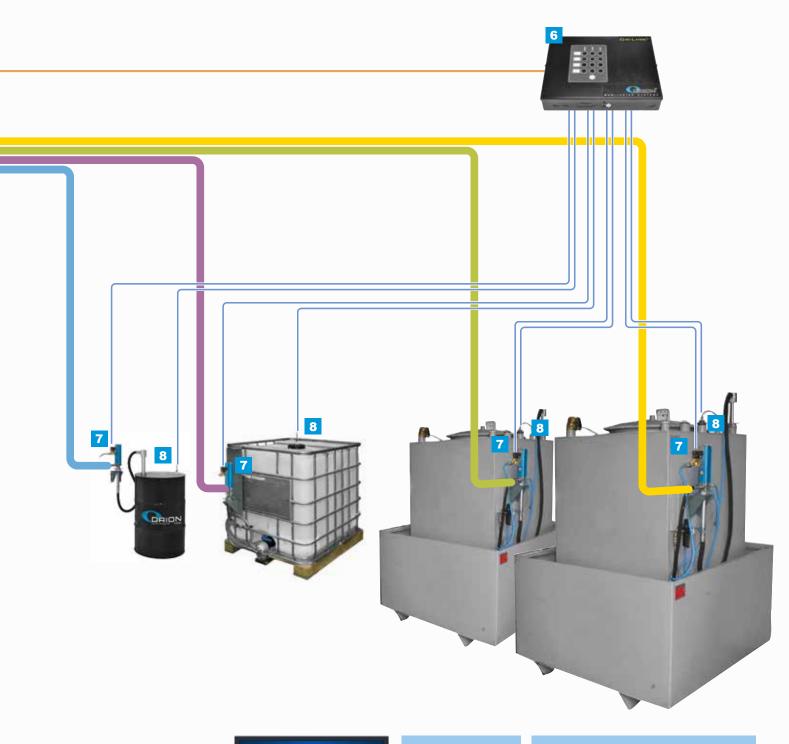


SYMBOL DESCRIPTIONS

POS	PART NO	ITEM NAME	DESCRIPTION	
1	23400	OriLink [®] Main Dispense Module	Measures, opens and closes fluid dispenses by connected meter & solenoid (max 4 per module)	
2	23404	OriLink [®] LED Display	Shows filled volume (or tank volume)	
3	23401	OriLink [®] Keypad	Used to open system by PIN number and Workorder number	
4	23403	OriLink [®] PC Interface	PC Interface Connects system to PC and enables DMS/ERP integration	
5	SPEC2290*	Meter and solenoid valve kit	Measures and opens/closes dispense	
6	23408/23430	OriLink [®] Tank module	Controls tank switches/sensors and air solenoid valves to pumps (max 4 per module)	
7	48059*	Air solenoid valve	Open and closes air supply to pump	
8	23417*	Level sensor	Monitors tank levels and prevents pumps from running dry	
	23393* Signal cable 23411 Communication cable		Connects meter and solenoid valves to dispense or tank module	
			Connects modules in a serial loop as a controlled system	

* Several models available. Choose the correct model based on application.

Alentec & Orion AB Grustagsvägen 4, SE-13840, Älta, SWEDEN · info@alentec.se · www.alentec.com





Can be controlled via PC, tablet or smartphone (option)



Connection to external DMS/ERP:

- Standardized connections available for quick and easy installation/configuration
- Customized connections for workshops and industries (dosing and dispense logics with many dispenses simultaneously including start/ stop and lamps for ok & error signals)

SYSTEM COMPONENTS		
Main Module (MPDM) Each MPDM has connections to control up to four solenoid valves and is equipped with a key switch with normal operation, emergency over-ride	Part No	Cherter Lorent *
and On/Off functions. Suitable for meter units with flow direction function. 230 VAC power supply required	23400	Chart.
Keypad To be installed in the workshop in order to give the operator access to the		23401, 23442 23261
system using a personal ID-code. 2 x 16 character LCD screen. External reader for bar codes, magnet card or RFID can be used (prepared Keypad is required). Keypad	23401	
Keypad for panel mounting Keypad for external readers	23441 23442	23260
Transparent protection cover for 23401, 23442 Wall bracket for Keypad	23261 23260	23441
External readers for Keypad Enables input via bar codes, magnet stripe cards or RFID (MIF).		23407 23445
Connects to Keypad 23442.		
Bar code reader	23407	
Magnet card reader Tag reader (RFID/MIF)	23409 23445	23409
Web/PC based Keypad An interface which enables dispenses to be started and stopped from a web browser on a PC, tablet or smartphone. Internet connection required. A local off-line solution can also be achieved, then only available on PC. Keypad web app license Keypad PC license	23432 23431	
Communication adapter PC-interface For connecting the system to a PC. Can also be used as a line amplifier when the communication cable is longer than 2.000m. PC Interface Software license "Professional"	23403 23414	
LED Display Display with 40 mm digits. Displays the dispensed volume. When equipped with a clock module or PC-connected it shows the time when the system is not in use. One extra port for a solenoid valve. <i>Can be used as tank level display together with 23408 or 23430.</i>	23404	
Tank Module The module has 4 ports for solenoid valves, level sensors or automatic level sensors (analogue). Used to control solenoid valves to start and stop pumps. Level sensors with one (stop) or two (alarm and stop) levels shuts off the pump if the level becomes low to prevent dry pumping. Can also be used for waste oil level monitoring for maximum two solenoid		23408
valves (1,25A). 230 VAC power supply required. Tank Module Tank Controll Module with external indicators and test button	23408 23430	

Alentec & Orion AB Grustagsvägen 4, SE-13840, Älta, SWEDEN · info@alentec.se · www.alentec.com

////

Line Meter kits	for Oil & Anti	freeze		Part No	SPEC2290
			ainer part no	i art NO	ÛQ34567&9@00@3&5
Line Meters with solenoid valves. Indicates open valve. Strainer part no 28022 included in SPEC2290. Models available with 5m pre-wired cable.			•		
Description	Max. Pressure	Conn.	Positions		afte i affer i afte bite i måde i after i after after i
	Pulses	thread	included		SDEC2202
Meter for oil 25060 and	5 MPa (50 bar)	G1/2" (m)	1-15	SPEC2290	SPEC2293
solenoid valve 28127	328 pulses/l	01/0" ()		00500004	
Approvable meter and	5 MPa (50 bar)	G1/2" (m)	1-15	SPEC2294	
solenoid valve 28306 Meter for oil 25065 and	328 pulses/l 2,5 MPa (25 bar)	G3/4" (m)	1-15	SPEC2293	29830
solenoid valve 28306	109 pulses/l	03/4 (III)	1-15	01 202200	23030
Meter for oil with integrated	10 MPa (100 bar)	G1/2" (m/f)		29830	
solenoid valve and strainer	328 pulses/l	, , , , , , , , , , , , , , , , , , ,			
Line Meter Kits	for Windscre	en Fluid	, AdBlue®		SPEC7291
Line Meter with solenoid					
Description	Max. Pressure	Conn.	Material		
Meter for windscreen fluid	Pulses	thread	toiploop staal		
	5 Mpa (50 bar)		tainless steel	SDEC7201	005.0000
Solenoid valve included Meter for AdBlue®	328 pulses/l 1 Mpa (10 bar)	G1/2" (m)	tainless steel	SPEC7291	SPEC7293
Solenoid valve included	328 pulses/l	G1/2" (m)	tairiless steel	SPEC7293	
	0_0 pailood.	0 ()			
Line Meter Kit fo	or Diesel				
Line Meter with solenoid	valve.				
Description	Max. Pressure	Conn.			
	Pulses	thread	Seals		in the second
H.V. Meter 25065	1,0 Mpa (10 bar)	G3/4" (m)	Viton	00500000	
solenoid valve 28308 include	ed 109 pulses/l			SPEC2292	
Line Meter Kit for Meter kit for grease dosin Description Pulses Line Meter for Grease incl. solenoid valve		noid valve inc Conn. thread G1/4" (f)	luded.	SPEC1290	
Level Switch, 60 Switch on/off when the liq 1 A. Fits in the drums 3/4" Description Level switch, low level stop, fo	uid level is appr. 30 r ' thread. Max height o	nm from the b	ottom. 24 V DC	23171	23171 23193 53132
Level switch, low level stop, fo				23183	
2-Level switch, low level stop a		for oil		23191	
2-Level switch, low level stop a	and warning at 300mm,	for alcohols and	similar	23192	
Level switch for tanks, cable le	ength = 5m, G2" (m)			2330287	
2-Level switch for tanks, cable	e length = 2m			23193	-
Over filling protection switch for Over filling protection switch for				23132 23154	
Tank level sensor Tank level sensor which c and updates correspondin 23408 or 23430.	ontinously measures	the volume ir			
Description					
4-20 mA Tank level sense	•			23417	
4-20 mA Tank level sense		· · ·		23435	
4-20 mA Tank level senso	or for windscreen fluid	i, tanks up to 3	3,5m	23437	

Alentec & Orion AB Grustagsvägen 4, SE-13840, Älta, SWEDEN · info@alentec.se · www.alentec.com

SYSTEM COMPONENTS

101187



WE PROVIDE SOLUTIONS

Alentec & Orion AB Grustagsvägen 4 SE-138 40 Älta Sweden Tel: +46 8 747 67 00 Fax: +46 8 715 20 74 E-mail: info@alentec.se www.alentec.com

Alentec Orion Ltd Barrs Fold Road Wingates Industrial Park Westhoughton, BL5 3XP United Kingdom Tel: +44 116 284 60 40 Fax: +44 116 284 60 70 E-mail: lube@alentec-orion.co.uk www.alentec-orion.co.uk

Orion Lube System nv/sa Eksaardse Rijweg 236 9041 Oostakker Belgium Tel: +32 9 250 94 60 Fax: +32 9 250 94 69 E-mail: info@orion-lube.be www.orion-lube.be

Autolube Orion, S.A.S. 64, Rue du Puits Charles 58400 La Charité Sur Loire France Tel.: +33 3 86 60 47 75 Fax: +33 2 34 09 01 35 E-mail: info@autolubeorion.com www.autolubeorion.com